

**Derek Box** 

Nightstick Marketing Manager, Industrial Division

## **EXPERT CONTENT SERIES**

**COMMON INTRINSICALLY SAFE QUESTIONS ANSWERED** 















## TABLE OF CONTENTS

### **COMMON INTRINSICALLY SAFE QUESTIONS ANSWERED**

- 1 SOLUTIONS TO HIDDEN EXPLOSIVE ENVIRONMENT DANGERS
- 2 ATEX ZONES EXPLAINED
- 3 LUX VS LUMENS, WHAT DOES IT MEAN?
- 4 WATERPROOF VS. WATER-RESISTANT
- 5 POLYMER VS. METAL ENCLOSURES IN HAZARDOUS ENVIRONMENTS
- 6 WHY DOES MY TORCH HAVE THAT LITTLE SCREW?
- 7 GUIDE TO CERTIFICATIONS
- 8 INTRINSICALLY SAFE PRODUCT MARKING FILES EXPLAINED
- 9 USB VS. MAGNETIC COUPLED CHARGING
- 10 THE ADVANTAGES OF GREEN LASERS OVER RED LASERS
- 11 ADVANTAGES OF LITHIUM-ION OVER NICKEL-METAL HYDRIDE & NICKEL CADMIUM BATTERIES
- 12 MINING LAMP SAFETY IMPROVEMENTS SINCE THE DAVY LAMP
- 13 WHEN CAN A ZONE 1 RATED PRODUCT BE SAFER THAN ZONE 0 RATED PRODUCT?
- 14 HANDS-FREE LIGHTING SOLUTIONS FOR OPTIMAL SAFETY AND PERFORMANCE
- 15 THE ADVANTAGES OF DUAL-LIGHT FLASHLIGHTS
- 16 THE DIFFERENCES BETWEEN INTRINSICALLY SAFE AND EXPLOSION PROOF
- 17 PREVENTING FIRE AND EXPLOSIONS ABOARD COMMERCIAL SHIPS
- **18 WHAT IS AN ATEX ZONE TORCH**
- 19 YOU CANNOT AFFORD CHEAP LIGHTING
- 20 LUMENS VS CANDELLA WHAT IS THE DIFFERENCE?
- 21 KEY DIFFERENCES BETWEEN STANDARD AND INTRINSICALLY SAFE TORCHES

# SOLUTIONS TO HIDDEN EXPLOSIVE ENVIRONMENT DANGERS

#### **Derek Box**

Nightstick Marketing Manager, Industrial Division

The dangers of explosive environments are obvious in the petroleum and chemical processing industries, but many other industries can create explosive atmospheres that are not as obvious but still represent a serious danger.

Examples illustrating this are facilities that process grains, sugar, metal powders, and wood products. In 2018 grain handling facilities in Nebraska and eastern France were destroyed or seriously damaged by grain dust explosions. In 2008 an explosion wrecked a sugar refinery in Georgia, killing



2008 Georgia sugar refinery explosion

14 people and injuring another 40. Five workers were fatally injured in an iron dust fire in Tennessee in 2011. It is essential to understand the conditions that can create explosive environments and the proper equipment required to enter them safely.

The equipment you are using must meet or exceed the standards for the most explosive environment you could face under known or unknown situations. In the United States, Intrinsically Safe (IS) products are tested to the UL 913 5th or 8th edition standards with the UL 913 8th edition being harmonized to the EN/IEC 60079 -01/-11 standard for European Union ATEX certifications and the remaining countries IECEx certifications.

For an explosion to occur, five components must be in place: oxygen, confined space, ignition source, dispersion, and a fuel source. These elements make up the explosion pentagon. The three elements needed for a fire — fuel source, oxygen, and an ignition source — can create a flash fire within a confined space, resulting in the ingredients for an explosion. Eliminating one of these five elements will prevent an explosion, but eliminating these hazards is not a simple process. Oxygen in confined spaces typically cannot be eliminated. Therefore, managing fuel sources and the use of properly rated equipment to prevent ignition is essential.

As an example, using the ATEX classification system, a Zone 2 environment could

"The ideal situation would be to purchase all of your IS products from a single manufacturer rather than mixing and matching products from several companies."

quickly become a Zone 1 or even a Zone 0 environment, and your equipment must be rated appropriately as you may not be aware that the environment has changed until it is too late. If you are unsure, analyze the work environment, determine the worst-case scenario, and equip your workers based on that.

The quality of your equipment is vital in explosive environments. You must ensure it is manufactured by a reputable company with documented experience in creating intrinsically safe products. The ideal





situation would be to purchase all of your IS products from a single manufacturer rather than mixing and matching products from several companies. A single source manufacturer ensures consistent quality and safety across the entire product line. Because of the knowledge, time, and expense required to engineer and produce IS products, a very limited number of companies can achieve this.

Nightstick, a global manufacturer of intrinsically safe, professional, portable LED lighting products that exceed industry standards in performance, quality, and user-safety, has over fifty IS products. They have an IS product to meet your needs, from pocket-sized penlights to wide-area floodlights, for use above ground or below ground. You need to be able to focus on completing your job with confidence, knowing your equipment was designed and rated for the highest levels of safety when your life depends on light. Find the certification level you need at www.nightstick.com or locate a dealer near you at nightstick.com



## ATEX ZONES EXPLAINED



#### **Derek Box**

Nightstick Marketing Manager, Industrial Division



### Three components are necessary to create an explosion;

- **1. Flammable material** A gas, vapor, or mist.
- **2. Oxygen** Regular breathable air, is sufficient.
- **3. Ignition Source** Extreme heat or a spark.



In a flammable atmosphere environment, special precautions must be taken to prevent catastrophic explosions. All portable lighting must be specifically engineered to avoid a spark from occurring and igniting any flammable vapors or explosive mists. In some cases, these vapors and mists can be colorless and odorless, making them especially dangerous.

Commercial worksites have different hazardous areas classified at a specific level called a "Zone." All equipment safety ratings must be carefully selected based on the most dangerous Zone it may encounter; therefore, it is critical to identify the Zone in which you will be working.

Let's take a look at the specific characteristics of each Zone.

#### Zone 0

An area in which an explosive atmosphere is <u>always present</u>.

#### Zone 1

An area in which explosive atmospheres are <u>likely to occur</u> during regular operation. This may be due to leakage, scheduled maintenance, or emergency repairs.

#### Zone 2

An area in which an explosive atmosphere does not occur during normal operation, or for a short period of time only. This is usually the result of an accident or other unusual operating conditions.





The Nightstick XPP-5422GMX is the definition of an intrinsically safe product. This ATEX safety certified Dual-Light<sup>TM</sup> Flashlight light is not capable of releasing enough electrical or thermal energy under normal or abnormal circumstances to cause ignition, even in a Zone 0 environment. The light is rated IP-67 dust/waterproof and puts out 285 lumens with an impressive beam distance of 170 meters. Additionally, the torch includes both a flashlight and downward floodlight, which can be turned on separately or simultaneously.



## **LUX VS LUMENS, WHAT DOES IT MEAN?**

**Derek Box** 

Nightstick Marketing Manager, Industrial Division



The most common brightness measurements used in portable lighting are Lux and Lumens, but what does that mean? Lux's definition is the amount of light cast on a surface, and the meaning of Lumens is the total output of visible light from a light source. They sound very similar, but there are some significant differences.

Lux is a measurement of how much light falls on a surface, while Lumens measures the total light emitted by a single source. The closer the light source is to the surface, the higher the Lux rating will be. Without knowing that distance, the Lux rating is meaningless. For example, a 10 lumen light on a surface area of 0.0001 m2 is 100,000 Lux. Sounds impressive but useless to a person working in a dark room.

Lumens is the amount of light emitted by a single source in all directions and then measured collectively. With the application of a reflector, all the light can be directed in a specific direction, and as Lumens increases, so does brightness.

To combat confusing and deceptive reported product specifications, the PLATO organization (Portable Lights American Trade Association) was formed in 2010 to develop a standardization known as the ANSI/PLATO FL 1 (See example ANSI panel on the right).

You should avoid buying non-rated products for use in a professional environment, where proper measuring and reporting according to ANSI standards is critical.

Nightstick is a global brand of professional portable LED lighting products that adheres to the ANSI/PLATO FL 1 standards. Our intrinsically safe products are UL 913 certified for Class I DIV 1; most also carry a Zone 0 IIC ATEX and IECEx



certification with T3 and T4 temperature ratings, making Nightstick a truly globally intrinsically safe lighting company. Nightstick leads with over 50 safety rated LED lighting products.



### WATERPROOF VS. WATER-RESISTANT

#### **Derek Box**

Nightstick Marketing Manager, Industrial Division



A common misconception is that waterproof and water-resistant have the same meaning, but this is far from true. Even though some companies use them interchangeably, they do not mean the same thing, and not knowing the difference can ruin your device.

You can tell precisely how waterproof something is if you know its IP rating. The IP rating scale is a standard set by the International Electrotechnical Commission. It specifies how resistant a device is to freshwater, dirt, dust, or sand and typically appears on the product's packaging or in the instruction manual specifications.

#### IP RATINGS FROM LOWEST TO HIGHEST.

IPX0: No protection

**IPX1:** Protected against vertically dripping water for a short amount of time at normal orientation.

**IPX2:** Protected against vertically dripping water when tilted up to 15° from normal orientation.

**IPX3:** Protected against water spray rotated up to 60° from normal orientation.

#### WATER-RESISTANT

**IPX4:** Protected against a splash of water from any direction.

**IPX5:** Protected against a stream of water from any direction.

**IPX6:** Protected against strong stream of water from any direction.

#### **WATERPROOF**

**IPX7:** Protected when submerged up to a 1-meter depth.

(Often listed with a specific time duration.)

**IPX8:** Object suitable for continuous immersion in water at a depth of more than 1 meter.

(Often listed with a time duration.)

Nightstick's new MagMate<sup>TM</sup> charging technology provides users with a water-proof method to recharge their portable LED lighting. Simply hold the magnetic connector close to the hermetically sealed charging port; the coupler will automatically snap into place. With no port to open or rubber cap to get torn off, the possibility of water entering the product while recharging has been eliminated.





Nightstick has over 50 waterproof intrinsically safe portable lighting products. Find out more at www.nightstick.com



# POLYMER VS. METAL ENCLOSURES IN HAZARDOUS ENVIRONMENTS

**Derek Box** 

Nightstick Marketing Manager, Industrial Division



Ever wonder why are Intrinsically Safe (IS) ATEX Zone 0 rated portable lights almost always made of engineered polymer instead of metal? This is due to restrictions in IEC 60079 regulations limiting the percentage of certain metals allowed in the external housing of Zone 0 rated devices. Currently, the limit is 10% or less for aluminum, titanium, zirconium and magnesium. This includes not only the housing, but clips, fasteners and accessories directly attached to the device.

There are also practical reasons for not using metal housings. Metal conducts electricity, so the risk of accidentally completing a circuit and creating a spark exists, as do sparks generated by dropping the device. Additionally, metal could potentially react chemically with some gases present in a hazardous environment producing potentially catastrophic results.

Currently, there are no restrictions on

engineered polymers in IEC 60079 regulations, making them ideal for Zone 0 rated products. When combined with special additives, polymers can now have very low surface resistance that virtually eliminates static charge build-up per standards requirements. Polymers do not corrode or chemically react with the class IIC gases found in most hazardous environments. In addition to being lightweight, unlike metal, polymers cannot complete a circuit or create a spark if dropped.

Rather than mixing and matching products from several companies, a single source



manufacturer ensures consistent quality and safety across an entire product line. Because of the knowledge, time, and expense required to engineer and produce IS certified products, a very limited number of companies can achieve this.

Nightstick, a global manufacturer of over 50+ intrinsically safe professional, portable LED lighting products exceeds industry standards in performance, quality and user-safety. Find the certification level you need or locate a dealer near you at www.nightstick.com



# WHY DOES MY TORCH HAVE THAT LITTLE SCREW?

#### **Derek Box**

Nightstick Marketing Manager, Industrial Division



The little screw is referred to as a special fastener and is a safety feature required for a Class/Division, ATEX, and MSHA certification.

The use of a special fastener is required for certification of lighting products used in hazardous locations. Commonly referred to as a "set screw" or "locking screw," this special fastener is typically found on the battery compartment enclosure.

Manufacturers of products intended for use in hazardous locations must meet the specialty fastener requirements set forth by both North American and international safety committees.

**UL 913 Eighth Edition** Section 5.5 **MSHA ACRI2001** Section 9.3.10.2.2 and 9.3.14.3 **EN/IEC 60079-0** Section 9.2 Special Fasteners **EN/IEC 60079-11** Section 7.4.8 (a, b & c)

This special fastener/tool requirement is intended to prevent the exchange of

batteries using common items such as coins or fingernails while working in a hazardous atmosphere. Therefore, battery replacement for Intrinsically Safe (IS) products is only performed in an area known to be non-hazardous.

The quality of your lighting equipment is vital in potentially explosive environments. You must ensure your lighting has been manufactured by a reputable company with documented experience in creating IS products. The ideal situation would be to purchase all of your IS lighting products from a single manufacturer rather than mixing and matching products from several companies. A single source manufacturer ensures consistent quality and safety across the entire product line. Because of the knowledge, time, and expense required to engineer and produce IS products, a very limited number of companies can achieve this.

Nightstick, a global manufacturer of

intrinsically safe, professional, portable

LED lighting products that exceed industry standards in performance, quality, and user safety, has over fifty IS products to meet your needs. From pocket-sized penlights to wide-area floodlights, for use above ground or below ground, Nightstick has you covered. You can focus on completing your job with confidence, knowing your equipment was designed and rated for the highest safety levels when your Life Depends on Light, choose Nightstick!

Find the certification level you require with our Light Finder tool at nightstick.com



## **GUIDE TO CERTIFICATIONS**

#### **Derek Box**

Nightstick Marketing Manager, Industrial Division

Environments where flammable gas, vapors, combustible dusts or fibers are present increase the risk of explosion. Equipment manufacturers are responsible for designing and obtaining certification for equipment to meet safety standards in these high-risk areas.

Multiple systems exist for safety standards around the world. All systems cover Gas, Dust, and Fibers but each is classified slightly different and there is some overlap. Europe has standards set by IECEx/ATEX but many countries throughout the world participate in the IECEx scheme. North America and Canada are covered by NEC and CEC standards.

#### **Testing Laboratories**

Most countries require equipment intended for use in hazardous locations be certified by a nationally recognized testing laboratory. Below are several common examples of testing laboratories and standards.

"The ideal situation would be to purchase all of your IS products from a single manufacturer rather than mixing and matching products from several companies."



### ETL - United States and Canada

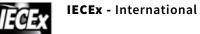
The ETL Listed Mark is proof of product compliance (electrical, gas and other safety standards) to North American safety standards, including UL, ANSI, CSA, ASTM and NFPA standards.

ATEX Directive -International

The European based ATEX directive defines the equipment and work environment that is allowed to function in an explosive atmosphere. The regulations apply to all equipment intended for use in explosive atmospheres, either electrical or mechanical, including protective systems.

CE - European Union
CE mark is required by the

CE mark is required by the European Community for products that will be sold or put into service. The product fulfills all essential safety and environmental requirements for the product's intended use, as they are defined in the European Directives, primarily ISO Standards.



IECEx is the International Electrotechnical Commission system for the certification to standards for electrical equipment for explosive atmospheres.




#### MSHA - United States

Mine Safety and Health Administration requires that portable battery-operated lighting be designed and tested to not pose an explosion hazard in mining operations.

The quality of your lighting equipment is vital in potentially explosive environments. You must ensure your lighting is manufactured by a reputable company with documented experience in creating intrinsically safe products. The ideal situation would be to purchase all of your IS lighting products from a single manufacturer rather than mixing and matching products from several companies. A single source manufacturer ensures consistent quality and safety across the entire product line. Because of the knowledge, time, and expense required to engineer and produce IS products, a very limited number of companies can achieve this.





Nightstick, a global manufacturer of intrinsically safe, professional, portable LED lighting products that exceed industry standards in performance, quality, and user safety, has over fifty IS products to meet your needs. From pocket-sized penlights to wide-area floodlights, for use above ground or below ground, Nightstick has you covered. You can focus on completing your job with confidence, knowing your equipment was designed and rated for the highest safety levels when your Life Depends on Light, choose Nightstick!

Find the certification level you require with our Light Finder tool at nightstick.com



## INTRINSICALLY SAFE PRODUCT MARKING FILES EXPLAINED

#### **Derek Box**

Nightstick Marketing Manager, Industrial Division

### Permissible XPP-5410 Flashlight Assembly

MSHA

APPROVAL No. 20-A140006-0

TESTED FOR INTRINSIC SAFETY IN METHANE-AIR MIXTURES ONLY

WARNINGS: The Model XPP-5410 is MSHA approved for use with Energizer (Type E92), two Energizer (Type EN92), and Duracell (Type MX2400), Duracell (PC2400), and Duracell (EN92) batteries only. Replace the batteries in fresh air only and replace all batteries at the same time. Do not mix batteries from different manufacturers or of different types. The Model XPP-5410 must not be opened in area where permissibility required.

Nationally recognized testing laboratory that tested the product

Manufacturer ID assigned by the test laboratory



C € 2575

CLASS I DIV 1 GRPS A-D T3 CLASS II & III DIV 1 GRPS E-G T135C Ex ia op is IIC T3 Ga CLASS I ZONE 0 AEx ia IIC T3 Ga CLASS I ZONE 0 Ex ia IIC T3 Ga ⊕ I M 1 Ex ia op is I Ma II 1 G Ex ia op is IIC T3 Ga



Ex ia op is I Ma Intertek ITS 13 ATEX27839X IECEx ITS 14.0036X -20°C ≤ Tamb ≤ +40°C 1.5V/Cell AAA Alkaline



*Listing of standards* and certifications used for rating

### Conforms to:

ANSI/ISA 60079-26

ANSI/UL STD 913, ANSI/UL 60079-0, ANSI/UL 60079-11

SEE INSTRUCTION MANUAL VOIR MANUEL

#### Certified to:

CAN/CSA STD C22.2 No 157 CAN/CSA STD C22.2 No 60079-0 CAN/CSA STD C22.2 No 60079-11 CSA STD C22.2 No 25

MFG MM-YY

Country or regional Specific markings required for sale in that market.

Special instructions on how to ensure the intrinsically safe rating is maintained

> North American Certification

> > ATEX Certification

**IECE**x Certification

ATEX & IECEX Certification Document Numbers

Product operational temperature ranges

Power source specifications

Month & year the product was manufactured

If you look at any intrinsically safe (IS) portable LED lighting product, you'll notice it has a printed or raised section of text on it. This safety requirement lets users see if the product they plan to use is safe to take into a potentially hazardous environment. Let's take a look at one example of a marking file and explain what it means. This example shows a very high safety rating for a global market and thus has a very complex marking file.

If you are unsure what safety requirements you need, consult with a reputable manufacturer or distributor of IS LED products. Ideally, you should purchase all IS LED

lighting from a single manufacturer to ensure safety and quality across the entire product line. Because of the knowledge and expense required to engineer and produce IS products, a very limited number of companies can provide this.

Nightstick has over fifty IS products to meet all your needs, from pocket-sized penlights to wide-area floodlights; for use above ground or below, Nightstick has you covered. Focus on your job with confidence, knowing your equipment has the highest safety levels. When your Life Depends on Light, choose Nightstick!

Find the certification level you require at nightstick.com equipment has the highest safety levels. When your Life Depends on Light, choose Nightstick!



# USB VS. MAGNETIC COUPLED CHARGING

#### **Derek Box**

Nightstick Marketing Manager, Industrial Division



Rechargeable devices manufactured in the last five to ten years now offer the option to use a USB connector to charge the device. As USB connectors made their way into the commercial industry, specifically the hazardous environment industries, limitations of USB charging have become apparent. In a hazardous or Intrinsically Safe (IS) environment, certified electronic



devices are required to be sealed to prevent flammable gases and dust from entering the device. This requirement reveals the convenience of USB as a potentially dangerous liability when not designed to strict engineering guidelines. To solve this, manufacturers have added rubber caps or plugs into the exposed USB port to prevent exposure to outside contaminants. These caps serve as an adequate solution if they remain in place and are not torn off or damaged. However, the rubber cap solution exposes new limitations due to the

rugged nature of working in IS hazardous environments. When you consider the expense of replacing or servicing a safety-certified device due to an inexpensive rubber cap being torn off and invalidating its safety rating, it became evident that a permanent solution was needed.

The solution engineers sought to create was a hermetically sealed IS device with a new connector that did not compromise the products exterior. Traditional USB connectors are designed to be pushed through a hole in the product and use the compression friction of the dongle pressing against the port to keep the cord connected. A magnetic coupler overcomes this weakness by placing a magnet in the charging cord head and a ferrous alloy metal disk inside the product. When held in proximity to each other, the magnet automatically snaps into place and seamlessly completes the charging circuit without allowing dust, gases, or liquids into the IS rated device. When charging is complete, the user can be confident that they can now reenter a hazardous environment with their safety rating intact. A sealed solution saves money on equipment service costs while boosting worker confidence and protection.

Because of the knowledge and expense required to engineer IS-certified magnetic coupled products, a limited number of companies can achieve this. Nightstick has developed a unique line-up of trademarked Magmate<sup>™</sup> portable LED products with ATEX Zone 0 and Class I Division 1 ratings.

Nightstick, a global manufacturer of over 50+ Intrinsically Safe professional, portable LED lighting products, exceeds industry performance, quality, and safety standards. Locate a dealer near you at www.nightstick.com





## THE ADVANTAGES OF GREEN LASERS OVER RED LASERS

#### **Derek Box**

Nightstick Marketing Manager, Industrial Division



Red lasers are near the edge of the visible light spectrum at 700 nanometers, and green lasers are in the center of the visible light spectrum at 550 nanometers, making them much easier for human eyes to detect. Green lasers are up to 4 times brighter than red lasers and are visible in daylight as far as 650' (198 m) away with the naked eye and up to 1,000' (305 m) with a detector. They also produce a clean, sharp line with less scatter over long distances than red lasers.

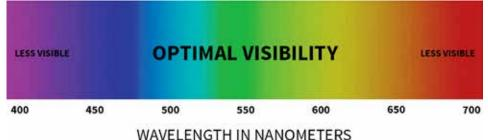
The work environment plays a significant role in the type of laser that is the most appropriate for you. If you are working in a small, dark area, a red laser may be adequate but not all-encompassing. If you are working at a massive oil refinery, a large enclosed manufacturing facility, or an outdoor environment, you will need the more powerful green laser. In either case, you must ensure that your laser is

rated to operate in the environment you plan to use it. A typical laser pointer is not rated for use in a hazardous work environment, no matter which color.

Historically green lasers have been significantly more expensive than red because of the outdated laser color conversion technology thev This resulted in inferior lost-cost red lasers being substituted for the much more visible green variants. With the advent of actual green laser diodes, the cost of producing them has been dramatically reduced. As this cost continues to come down, the number of green laser products in intrinsically safe work environments will increase.

Because of the knowledge and expense required to engineer intrinsically safe green laser products, a limited number of companies can achieve this. Nightstick, a global manufacturer of over 50+ intrinsically safe professional, portable LED lighting products, has developed a new ETLus listed intrinsically safe Class I Division 1 flashlight with an integrated 3R green laser pointer built-in combining two tools into one compact package.







### **ADVANTAGES OF LITHIUM-ION OVER NICKEL-METAL** HYDRIDE AND NICKEL CADMIUM BATTERIES

**Derek Box** 

Nightstick Marketing Manager, Industrial Division



Nickel Cadmium (Nicad) is the oldest type of rechargeable battery and is known for being durable. If correctly used it technically has a longer life cycle than other battery types. Its primary disadvantage is the charging problem commonly referred to as the "memory effect." This occurs from partially discharging and recharging the battery, limiting it to the highest charge level of the last cycle. This effect drastically shortens the lifespan of the battery.

Lithium-Ion (Li-ion) are the preferred a global manufacturer of portable LED type of battery in modern devices because of their high energy density. They do not suffer from memory effect or weak-cell syndrome, but come with an extra cost in engineering. Without properly designed safety circuitry they can experience "thermal runaway" causing a fire. This is the worst possible situation for a product designed for use in explosive environments. The protective features of the safety circuitry

lighting products, has 50+ products rated for use in explosive environments.







Nickel Metal Hydride (NiMH) batteries offer a higher energy density than Nicad, but this comes at the cost of increased weight. NiMH batteries are nearly twice as heavy as Nicad, but they do not suffer from the memory effect. Instead, they sometimes have a condition called "weak-cell syndrome" where some of the cells can no longer hold power and appear to be charged but die almost immediately when used.

must protect against all types of short circuit, excess temperature, and electrolyte leakage. The circuit is designed to immediately shut down if any of these faults occur in the system.


Because of the knowledge, expense, and time required to engineer explosive environment products, a limited number of companies achieve this. Nightstick,



# MINING LAMP SAFETY IMPROVEMENTS SINCE THE DAVY LAMP

**Derek Box** 

Nightstick Marketing Manager, Industrial Division



Mining in the early 20th century was a very dangerous occupation. Recorded figures for the 10-year period between 1870 and 1880 over 2,700 men and boys lost their lives in mining explosions and fires. The 1907 Monongah explosion in mines number 6 and 8 killed 362 miners. Another 259 died in the Illinois Cherry Mine fire in 1909. In Dawson, New Mexico the Stag Canon Mine number 2 claimed the lives of 263 miners in 1910.



These three disasters prompted the creation of the U.S. Bureau of Mines in 1913. A focus on new electric lamp technology by the Bureau was aimed at limiting accidents and improving lighting through the elimination of flame powered cap lamps. A flameless Electric Miners Cap Lamp was approved in 1915 which led to a steady decrease in mining accidents. Over 100 years later miners cap lamps have reached an incredible level of safety and reliability.



The next great improvement in mining cap safety is Dual-Light technology. This works by combining the narrow long-distance view of a spotlight with the wide area illumination of a soft floodlight. Being able to see where you are going while being able to see what is on the ground in front of you dramatically reduces trip and fall injures so common in the dark environment of underground mining.

The Nightstick XPR-5560G Intrinsically Safe Permissible Cap Lamp not only features Dual-Light technology but produces a "shift long" consistent lumen output. Some cap lamps begin with a "high" lumen value, but the lumen value slowly diminishes over time. The advanced onboard circuit in the XPR-5560G ensures that the lumen output stays consistent for

full shift, which can last up to 15 hours. In low mode it can run up to 22 hours and in an emergency, it can run for an astonishing ONE HUNDRED and SEVENTY hours in Survival Mode.

The lamp is powered by a rechargeable Li-ion battery, IP-67 dust and waterproof and is MSHA certified Intrinsically Safe Permissible.



XPR-5560G









# WHEN CAN A ZONE 1 RATED PRODUCT BE SAFER THAN ZONE 0 RATED PRODUCT?

#### **Derek Box**

Nightstick Marketing Manager, Industrial Division



This scenario seems impossible, but it is a real-life or death possibility. This is because Zone ratings are measured independently from temperature codes and gas group types defined within the ATEX (EN 60079-11) and IECEx (IEC 60079-11) classification systems.

Zone 0 is defined as an area where an explosive atmosphere is always present or continuously present for long periods of time. Zone 1 is defined as a place in which an explosive atmosphere consisting of a mixture of air and flammable substances in the form of gas, vapor, or mist is likely to occur during normal operation. This can be due to scheduled maintenance, repairs, leakage, or accidents. These zones should not be confused with zones 20, 21, and 22, which refer to combustible dusts and flyings.

Temperature codes refer to the maximum surface temperature of any device component that can be exposed to a hazardous environment during normal or fault conditions. Temperature ratings (T codes) go from highest to lowest, starting with a T1 rating that can be up to 450°C (842° F), all the way down to a T6 rating at a mere 85°C (185°F). These significant differences between temperature codes often go unnoticed unless examined closely.

Likewise, gas group ratings require careful scrutiny. These start with the most dangerous and volatile gases being Group A type gas, such as Acetylene. Next down are Group B type gas with gases like Hydrogen and Ethylene Oxide continuing down to Group C, and finally, Group D types gas which contain less volatile gases like Propane and Gasoline vapors. Considering Gasoline vapors are some of the least flammable in this list is a sobering reminder of how dangerous these gases can be. These critical differences can often go unnoticed by safety professionals who mistakenly rely solely on a Zone rating for guidance.

Without a complete understanding of these T codes and gas ratings, it is not hard to imagine a scenario where someone might unknowingly believe that any device rated for Zone 0 would be safe in a Zone 1 environment which is not true.

Here is a couple of product marking files to illustrate this point.

### II 1 G Ex ia IIA T1 Ga

This is a Zone 0 product

#### II 2 G Ex ia IIC T4 Gb

#### This is a Zone 1 product

In these examples, this Zone 0 device with a T1 code and a rating for Group D type gases would NOT be safe for use in a Zone 1 environment that requires a T4 code and a rating for Group B type gases. Thus, this Zone 0 product would not be safe for use in this particular Zone 1 environment.

All equipment safety ratings must be based on the potentially hazardous environment it may encounter in regular use as well as unexpected situations since the current environment may quickly change. If you are working in a Zone 1 environment containing Group A type gases and your portable lighting is not rated for a Zone 0 environment, an accident or malfunction that causes you to drop your equipment while rushing to safety could have disastrous consequences. If you are unsure, analyze the work environment, determine the worst-case scenario, and equip your teams accordingly.

When your team needs to focus on completing their job with confidence, knowing their equipment was properly designed and correctly rated for the environments they will be or might be working in, trust Nightstick.

Nightstick is a global manufacturer of over fifty intrinsically safe professional, portable LED lighting products that exceed industry performance, quality, and user safety standards. When your life depends on light, trust Nightstick.



# HANDS-FREE LIGHTING SOLUTIONS FOR OPTIMAL SAFETY AND PERFORMANCE

#### **Derek Box**

Nightstick Marketing Manager, Industrial Division



Firefighting is one of the jobs in which holding a light in your hand interferes with your work. When firefighters are on the scene, they need their hands free to pull hoses, swing axes, climb ladders, operate extraction equipment, and do many other time-critical tasks.

As most firefighters know, structure fires and vehicle-related accidents happen much more often during the evening hours, where lighting becomes an essential tool. Firefighters need a pair of lights for maximum flexibility: an angle light on their jacket and another on their helmet. These lights need to be purpose-built specifically for firefighters to maximize efficiency, utility, and safety.

A critical piece of this pair would be an angle light with a tight smoke-cutting beam that illuminates distant objects with a second floodlight that illuminates the ground in front of them. Ideally, both lights should have the ability to turn on independently or run simultaneously in a dual-light mode. This allows the firefighter to see where they are going while avoiding trip hazards and ground-level obstacles. A professional quality angle light should also be able to rotate the head 90° and quickly turn it into a traditional handheld torch if the situation requires it. In this example, the angle light now does the work of three lights with one tool.

The second element of this pair would be a helmet light mounted on the front of the helmet that has a focused spotlight for seeing at a distance and a mode that allows for a soft floodlight to cover the immediate areas where they are working without the blinding glare of a spotlight bouncing back. Again, both the spotlight and floodlight should have a dual-light mode allowing them to turn on independently or simultaneously as the environment dictates; more

functions give more options, more options give more time. Having more time can mean the difference between life and death in a critical situation. Finally, this helmet light should be an ultra-low profile design to allow the clearance of visors and face protectors when cutting tools or chainsaws are required.

A well-equipped firefighter should have additional lighting options, such as secondary helmet lighting and portable lanterns.

Secondary helmet lights should have an adjustable mount and a tight, focused beam that attaches to the side of the helmet that can be easily positioned to light up a specific area not covered by the angle light or center-mounted helmet light. Professional quality secondary helmets light should also have a dual-light feature to provide extra illumination at the ground level.

The size and battery power of angle and helmet lights limit the amount of light they can provide over large areas or distances, and sometimes a portable lantern is needed to properly survey and evaluate a large space or structure. Additional features should include a rapid-release shoulder strap in case the firefighter becomes entangled and must escape quickly. Green "follow me" lights on the rear of the lantern to help the teams rapidly locate each other and a flat base with a sturdy ergonomic handle for crawling along the floor. Most importantly, it must be very bright and have a long runtime for extended calls. In some cases, the addition of a downward-facing floodlight with the ability to run in dual-light mode can also be helpful.

A fully-equipped firefighter will also have portable area lights at their disposal. These can be set up to illuminate important areas such as ingress and egress routes and regions that need extra attention, such as large holes or overhead obstacles like power lines and other dangerous obstructions. Professional-grade lighting will be cordless and have features such as powerful rare-earth magnetic bases to attach firmly to any ferrous metal, airtight housings, and stands that allow them to be elevated for maximum visibility.

Another overlooked aspect of firefighter lighting is safety ratings. Everyone always assumes the fire department only shows up when something is on fire, but in some cases, they are called out to investigate a potential fire hazard before it ignites. In these instances, it is essential to have intrinsically safe lighting to prevent a spark that could cause a fire or explosion. A professional firefighter needs lighting that has modern features and also has the appropriate safety rating for the environment it may or may not be used in. Exploring a potential gas leak or other hazardous environments with an un-rated flashlight can lead to disastrous results.

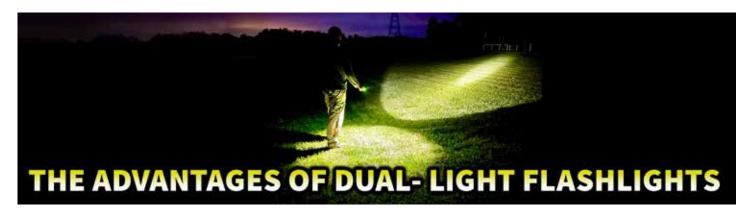
The final thought to consider is the product manufacturers. For many years, only a handful of companies created products for the firefighting market, and their dominance created a lack of innovation, leading to a "this is what we've always used" mindset with many agencies. As other established lighting companies began to focus on the firefighting industry to improve the safety and options available to firefighters, groundbreaking technologies like dual-light and rotating heads started to appear.



## THE ADVANTAGES OF DUAL-LIGHT FLASHLIGHTS

**Derek Box** 

Nightstick Marketing Manager, Industrial Division



The human eye allows you to visualize the world by receiving light energy and then processing that information to create images your brain can understand. The iris controls the amount of light entering the eye, which contracts and expands depending on the



ambient light conditions. When a traditional flashlight (called torches in many countries) is activated, the sudden increase in available light causes the pupil to contract as it adjusts. This sudden constriction reduces your peripheral vision and decreases your awareness of objects around you. The pupils will expand somewhat as the eye adjusts to the new light levels, but as you continue looking in the direction of the beam, it will remain constricted. This magnifies the odds of a slip or trip occurring in a rugged work environment with sharp tools, pipes, hoses, and other trip hazards scattered along a user's path. According to the National Safety Council (NSC), which has been collecting safety data for 100 years, the number one leading cause of nonfatal work-related injuries is the category referred to as "falls, slips, and trips."

In early 2000 the owner of Nightstick LED lighting, Bijan Bayat, solved this problem with the invention of the dual-light flashlight. One of the key advantages of a dual light flashlight is that in addition to the traditional forward-facing flashlight beam that illuminates distant objects, a secondary soft area floodlight was added to help users regain the lost peripheral vision caused by pupil constriction. This downward-facing floodlight allows users to see the immediate area in front of them and to their sides as they navigate to their project or workspace. A secondary advantage of the floodlight is to provide a soft area light that allows users to work on equipment, take readings, or perform other tasks without having the blinding glare of a traditional focused beam bouncing back and blinding them. Anyone who has used a high lumen flashlight to focus on an object near them knows how





uncomfortable this can be. When it comes to purchasing professional lighting products rather than mixing and matching products from several companies, a single source manufacturer ensures consistent quality and safety across an entire product line. This is especially important when purchasing intrinsically safe lighting, often called explosion-proof or safety lighting.

Nightstick, the original creator of the dual light flashlight, a global manufacturer of over 50+ intrinsically safe professional, portable LED lighting products, exceeds industry standards in performance, quality, and user safety. Find the certification level you need or locate a dealer near you at www.nightstick.com.



## THE DIFFERENCES BETWEEN INTRINSICALLY SAFE AND EXPLOSION PROOF

#### **Derek Box**

Nightstick Marketing Manager, Industrial Division



When the time comes to purchase safety lighting, it is vital to understand the difference between Explosion-Proof (Ex) and Intrinsically Safe (IS) lighting products.

#### What does Explosion-Proof mean?

EX and IS equipment are both certified by nationally recognized testing laboratories for use in hazardous areas, but there are some key differences. EX lighting is typically built using heavy enclosures made from rugged materials such as stainless steel or aluminum alloys, and EX equipment is designed to both contain an explosion and survive an explosion.

#### What does Intrinsically Safe mean?

IS equipment is designed to prevent an explosion rather than contain it. It is light weight and limits the energy and temperature in the device to prevent it from producing a spark or reach-

ing a temperature that could ignite a hazardous environment. Using the IS protection method is why these devices require much lower energy levels than EX-protected equipment.

IS and EX are often used interchangeably but are entirely different in how they work. EX contains the explosion and releases the resulting gases from the device at a safe temperature but IS devices reduce the risk of explosion by managing available energy, which eliminates sparks and thermal effects in a hazardous environment before they happen.

Other benefits of IS equipment are cost savings, reduced weight, and portability. The quality of IS equipment is vital in potentially explosive environments, and one must ensure their lighting is manufactured by a reputable company with documented experience in creating IS products. Because of the knowledge,

time, and expense required to engineer and produce IS products, a very limited number of companies can achieve this.

Nightstick is a global manufacturer of IS portable LED lighting products that exceed industry standards in performance, quality, and user safety. From penlights to floodlights, above ground or below ground, Nightstick has you covered. Focus on completing your job with confidence, knowing your equipment was designed and rated for the highest safety levels.

When Life Depends on Light<sup>TM</sup>, choose Nightstick! Visit nightstick.com for more information



## PREVENTING FIRE AND EXPLOSIONS ABOARD COMMERCIAL SHIPS

**Derek Box** 

Nightstick Marketing Manager, Industrial Division



Fire and explosions are among the most significant dangers aboard any sizeable vessel. This is true for all seafarers, including military, commercial, and privately owned ships. All crew members should be well trained in fire fighting, but the best training is on how to prevent fires from happening in the first place. The proper choice of portable LED lighting can reduce the risk of fire and explosions.

Three elements are needed for a fire to occur: a fuel source, oxygen, and an ignition source. The ignition source is the easiest part of this equation to remove using Intrinsically Safe (IS) lighting. So what does IS actually mean? Generally speaking, an IS-rated portable light is carefully designed and manufactured so that it cannot release enough electrical and thermal energy to ignite combustible gases or vapors.

One of the many IS rating requirements is that lighting must be constructed of

a non-sparking substance. Engineered polymer is the most commonly used material. Because of its saltwater and chemical corrosion resistance properties, this makes polymer ideal for maritime use. Additionally, IS lights must be completely waterproof, another feature sailors appreciate.

Innovative Manufacturers that create lighting specifically for use aboard commercial ships also add useful features such as rare-earth magnets and dual lights. In smoke-filled environments, dual lights allows the user to activate the spotlight



and downward-facing floodlight simultaneously, navigating around trip hazards while also lighting the path ahead.

The combination of magnets and a floodlight gives the ability to attach IS portable lighting to the bulkhead to operate equipment hands-free without the intense glare of a spotlight.

Because of the knowledge, time, and expense required to engineer and produce IS-certified lighting, few companies achieve this. Nightstick is a global manufacturer of over 50+ Intrinsically Safe LED lighting products used worldwide in 70+ countries. Find a distributor near you at www.nightstick.com



### WHAT IS AN ATEX ZONE TORCH?

#### **Derek Box**

Nightstick Marketing Manager, Industrial Division

In a hazardous environment, portable lighting must be engineered to prevent a spark from occurring and igniting any flammable vapors or mists in the area. The ATEX and IECEx Zone systems were created to classify the different danger levels in these areas.

Portable lighting must be carefully selected based on the most hazardous environment it may encounter since the situation may quickly change due to an accident, equipment failure, or malfunction. Therefore, it is critical to identify the Zone in which you will be working and the Zone you might find yourself in during an emergency. Let's take a look at the specific characteristics of each Zone.

#### Zone 0

Explosive atmosphere is always present.

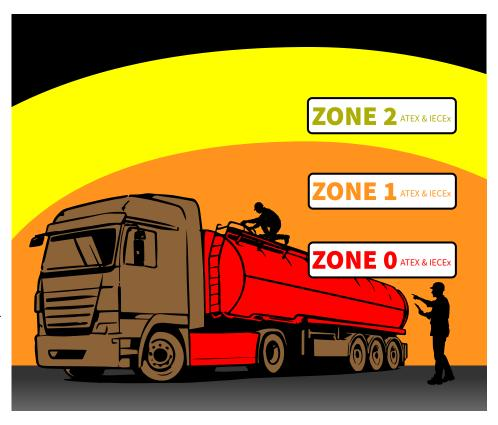
#### Zone 1

Explosive atmosphere is likely to occur during regular operations.

#### Zone 2

Explosive atmosphere does not occur during regular operation or for a short period only; this is usually the result of an accident or other unusual operating conditions.

The safest option is to use equipment rated for the Zone you might encounter instead of the one you will be working in. A great example of this is the Nightstick XPP-5422G torch. This ATEX safety-certified Dual-Light<sup>TM</sup> torch is engineered to not release enough electrical or thermal energy under normal or abnormal circumstances to cause ignition, even in a Zone 0 environment.



The Dual-Light feature helps users to regain the lost peripheral vision from a traditional torch, allowing them to see the immediate area below and to their sides, significantly reducing the chances of a slip or trip.



The final thought to consider when purchasing ATEX equipment is the product's manufacturer. A single-source manufacturer ensures consistent quality and safety across an entire product line. This is especially important when buying hazardous environment safety lighting. Nightstick, the original creator of the Dual-Light torch and a global manufacturer of over 50+ intrinsically safe professional, portable LED lighting products sold in 70+ countries, exceeds industry standards in performance, quality, value, and user safety. Focus on completing your job confidently, knowing your equipment was designed and rated for the highest safety levels. Find the certification level you need at www. nightstick.com.



### YOU CANNOT AFFORD CHEAP LIGHTS

**Derek Box** 

Nightstick Marketing Manager, Industrial Division



Certified hazardous area-safe portable lights are essential tools for workers in explosive hazardous environments. Hence, it is crucial to ensure they are fully certified to the latest ATEX and IECEx standards by reputable certification bodies such as UL or Intertek. Nightstick designs and engineers' products that eliminate potential sparks or heat that could ignite flammable gases, dust, or fibers present in the atmosphere.



Usually, suppliers promote inexpensive, uncertified lights, falling short of the required standards for working in explosive atmospheres. Selecting correctly certified products should always come before costs. Certified lights may be more expensive, but they are worth the investment to ensure the safety of workers and the facilities where they work.

The Nightstick XPR-5584GMX dual-light lantern is an excellent example of a quality, ATEX / IECEx Zone 0 certified light that helps prevent slips, trips, and falls. Dual-light torches typically have two beams of light, one for close-up work and one for distance. This eliminates the need to switch between different types of lights and reduces the risk of tripping or slipping, as workers can see obstacles in their path.

In conclusion, investing in a correctly certified, intrinsically safe portable light is crucial to ensure the safety of workers in explosive environments. Quality and certification should always be prioritized over cost.

By prioritizing safety, workers can perform their duties knowing they are truly protected. When Life Depends on LightTM, choose Nightstick! Visit nightstick.com for more information or call us at 1-469-326-9400.





## LUMENS VS. CANDELA

### WHAT IS THE DIFFERENCE?

**Derek Box** 

Nightstick Marketing Manager, Industrial Division



When it comes to lighting, lumens and candela are the two metrics that are often confused. In this article, we'll explain the differences and how this will help you select the perfect light for the job.

#### **Lumens: Total Light Output**

Lumens are the most common unit for measuring all the visible light from a given light source. Imagine the bare bulb or LED from a light inside the center of a large sphere. When all the light is measured inside the sphere it gives you the total lumen value of that light source. If the goal is to light a large area, lumens is the crucial metric for selecting the correct light.

#### Candela: Peak Beam Intensity

Candela is the standard unit for measuring peak beam intensity. Let's imagine the large sphere from the previous example. Now, instead of the light being projected evenly over the entire surface inside the sphere, focus all that available light onto a specific section. This gives you the candela rating. If you need to project light in one direction or over a long distance, then candela is the crucial metric for selecting the correct light.

For example, sporting arenas use very high-lumen lights to bathe the playing field with a complete blanket of even lighting with no focused "hot spots." The opposite end of the spectrum would be a police cruiser spotlight with a very high candela rating to pinpoint a suspect or a distant dark corner.



#### Choosing the Right Light for You

If you need even light distribution in an area, you should primarily consider lumens. On the other hand, if you require a

focused, directional light source, then candela becomes a more critical factor. The ideal situation would be to combine both lighting styles into a single product. These types of lights are referred to as dual-light products. A spotlight features a tight, focused beam for distant illumination (candela) and a soft flood light to illuminate the area directly around you (lumens).

#### The Original Dual Light


Nightstick, a provider of professional LED products for industrial environments, fire-fighting, and law enforcement worldwide, created the original dual-light product in 2007. Often imitated but never equaled, Nightstick dual light products are the gold standard by which all others are measured. Visit Nightstick.com to find the perfect dual light for your job site.



## KEY DIFFERENCES BETWEEN STANDARD AND INTRINSICALLY SAFE TORCHES


**Derek Box** 

Nightstick Marketing Manager, Industrial Division



#### **Hazardous Environments**

Intrinsically safe torches are rated and certified for use in explosive atmospheres and hazardous environments where even the slightest spark can result in an explosion. Standard torches have no consideration for limiting sparks and are extremely dangerous to use in a potentially explosive atmosphere.



#### **Body Materials**

Standard torches are generally made from a low-cost ABS (acrylonitrile butadiene styrene) plastic. In contrast, intrinsically safe torches are made from very costly materials like Polycarbonate/ABS Alloy with permanently static dissipative UV stabilized additives. These additives dissipate static electricity that can build up on the surface of the light to prevent sparks and cost twice as much as standard ABS plastic. Additionally, IS torches must posse unique design features to contain battery leakage and venting for gases produced in the event of a battery malfunction.

#### **Lens Materials**

Standard torches are traditionally made out of transparent polycarbonate plastic. Intrinsically safe torches also use transparent polycarbonate but require an additional (and costly) special coating that dissipates static electricity.

#### Circuitry

Intrinsically safe torches require professional electrical engineers to design and develop circuits specifically created to meet the requirements necessary to pass the strict certification levels for an intrinsically safe rating. This is achieved by designing circuits that prevent or limit spark energy through the use of fuses, redundant circuit paths, diodes, and other components. Standard torches have an on/off switch.

#### **Special Fasteners**

Because intrinsically safe torches are rated for use in hazardous and explosive environments, they must remain sealed in and around those areas. This requires that torches not be opened to change batteries even by accident while in a hazardous environment, and thus, a special retention

screw or "special fastener" is used to keep the light from being opened. A standard torch is easily opened, usually by unscrewing one end of the light.



Because of the knowledge and expense required to engineer IS-certified products, a limited number of companies can achieve this. Nightstick is a global manufacturer of over 50+ Intrinsically Safe professional, portable LED lighting products. Locate a dealer near you at www.nightstick.com





## **Company Started in 1984**

- Over 50 Intrinsically Safe World Class Products
- 110,000 sq. ft. Headquarter and Distribution Center
- Designed & Engineered in Wylie Texas

### **SOLD IN OVER 70 COUNTRIES AROUND THE WORLD**

